



STUDENTS SATISFACTION SURVEY ANALYSIS REPORT

(2020-2021)

CONDUCTED BY

IQA CELL

GOVERNMENT AUTONOMOUS COLLEGE, ROURKELA

SUNDARGARH, ODISHA, INDIA PIN-769004

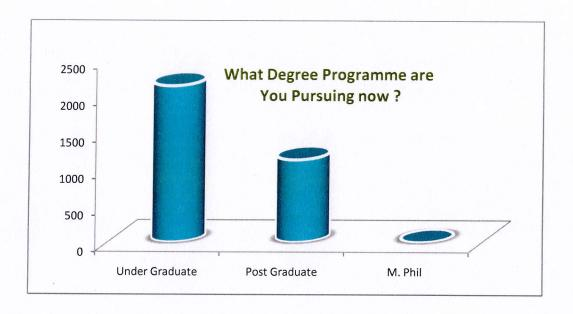
STUDENTS SATISFACTION SURVEY ANALYSIS REPORT (2020-2021)

GOVT AUTONUMOUS COLLEGE, ROURKELA

The institute aims to offer the best possible environment and learning experience to the students. The positive relationship between student and academic environment has several benefits at all levels of an educational establishment. Students, teachers, parents and alumni play an important role in the evaluation, development and enhancement of the quality of this learning experience. The students are supposed to be the most important stakeholders of any educational system. The feedback collected from students helps the institution to evaluate its own standard and make changes as per requirements. The Feedback Process has put an emphasis on the need for involvement of students in the quality assurance of higher education. Student involvement requires that students should act as a collaborators rather than merely a passive receivers in teaching and learning process. Our institution ensures that students have a voice at various decisions making process, formulating learning and teaching practices. The student satisfaction survey is basically about institutional practices, processes and frameworks that take into account students concerns of the quality of the education they receive. Thus, our institution collects feedback from the students during a session. The IQAC cell of the college takes initiatives for feedback collection and analysis with the help of different department. Students of all the department of our college eagerly participated in the activity to share their opinion.

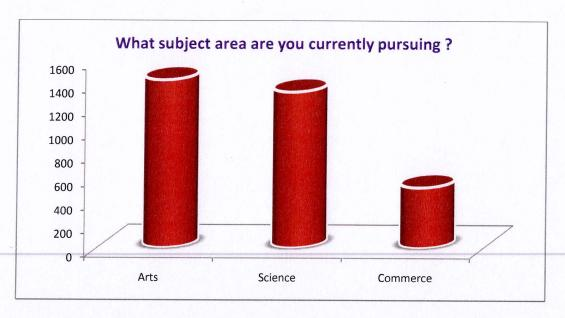
Govt. Autonomous College, Rourkela Student Strength 2020-2021

Under Graduate	2144
Post Graduate	1135
M. Phil	2



Stream Wise Student Strength-2020-2021

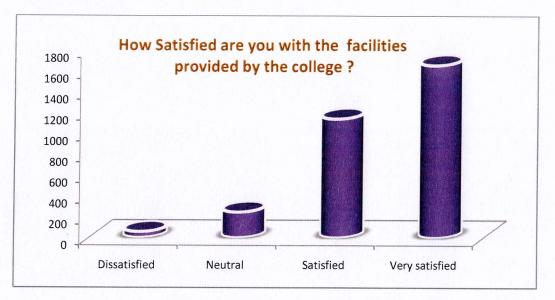
Arts	1432
Science	1331
Commerce	517





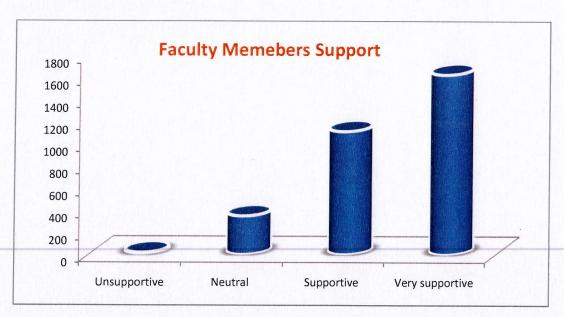
Facilities Provided By the College

Dissatisfied	57
Neutral	247
Satisfied	1145
Very satisfied	1661



How supportive were the faculty members?

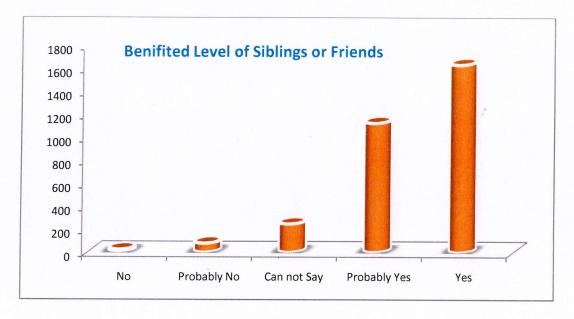
Unsupportive	17
Neutral	348
Supportive	1115
Very supportive	1630





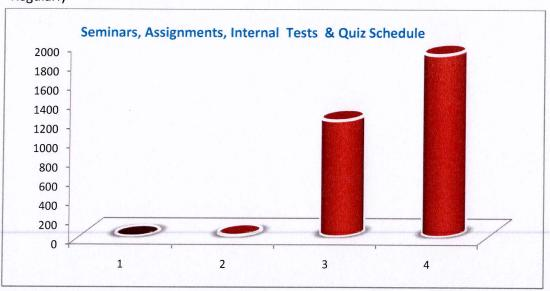
Do you think your siblings or friends will be benefited by studying at this college?

No	23
Probably No	78
Cannot Say	247
Probably Yes	1127
Yes	1635



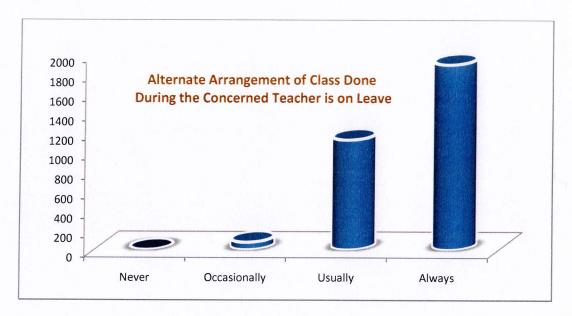
Does the college schedule seminars, assignments, internal tests and quiz?

Never	0
Rarely	12
Periodically	1207
Regularly	1891



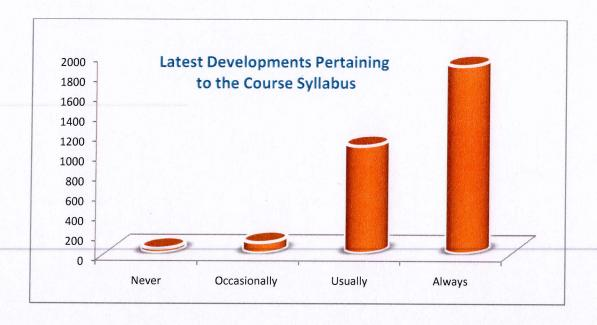
Is alternate arrangement of class done if the concerned teacher is on leave?

Never	0
Occasionally	77
Usually	1130
Always	1903



Does the syllabus include latest developments pertaining to the course?

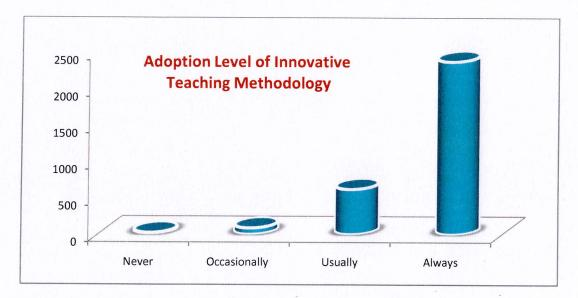
Never	43
Occasionally	104
Usually	1076
Always	1887






Is innovative teaching methodology incorporated in the regular teaching?

Never	22
Occasionally	87
Usually	623
Always	2378



Does the teaching and learning methodology enhance the professional skills?

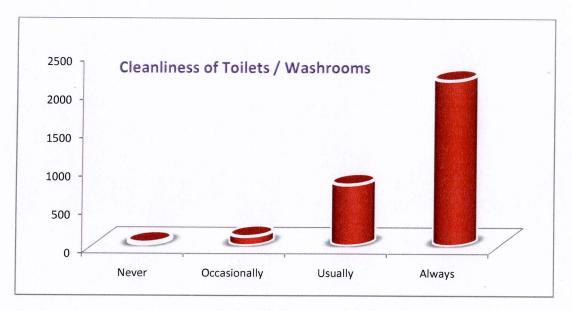
Never	36
Occasionally	92
Usually	785
Always	2197





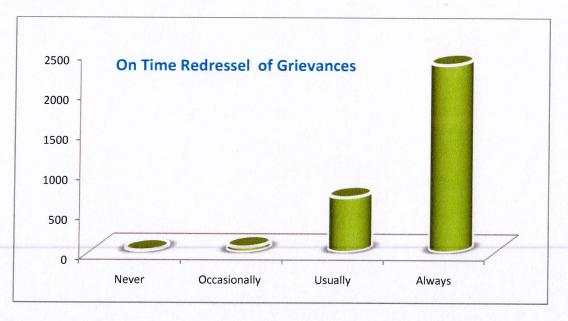
Are the toilets/washrooms kept clean with good maintenance?

Never	39
Occasionally	119
Usually	797
Always	2155



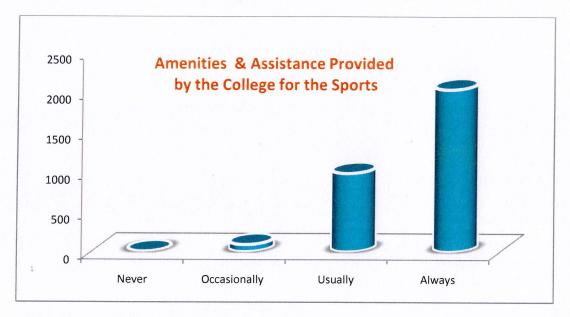
Are the grievances redressed and the problems solved well in time?

Never	17
Occasionally	61
Usually	684
Always	2348



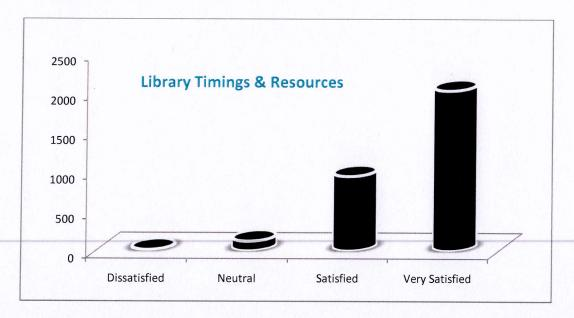
Does college provide all the amenities and assistance for the sports?

Never	4
Occasionally	89
Usually	984
Always	2033



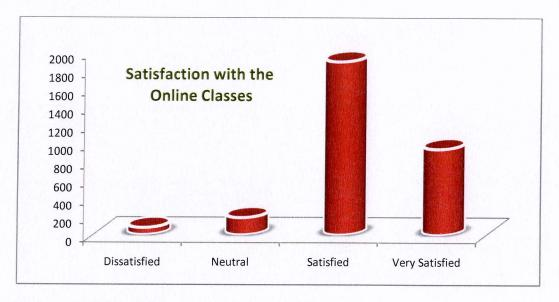
What about the library timings and resources?

Dissatisfied	13
Neutral	121
Satisfied	944
Very Satisfied	2032



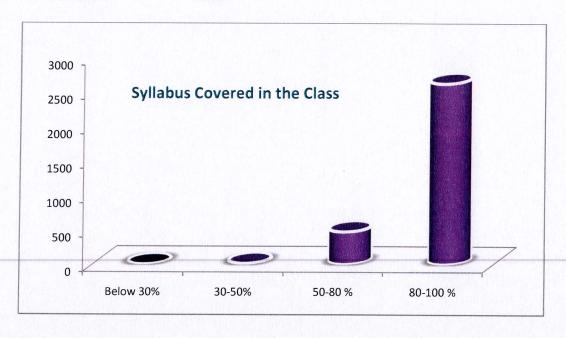
Are you satisfied with the online classes?

Dissatisfied	78
Neutral	189
Satisfied	1899
Very Satisfied	944



How much of the syllabus was covered in the class

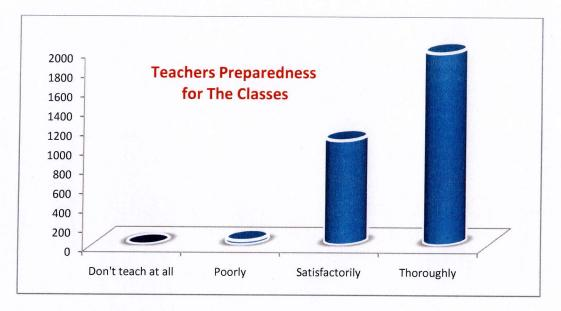
Below 30%	0
30-50%	12
50-80 %	472
80-100 %	2626





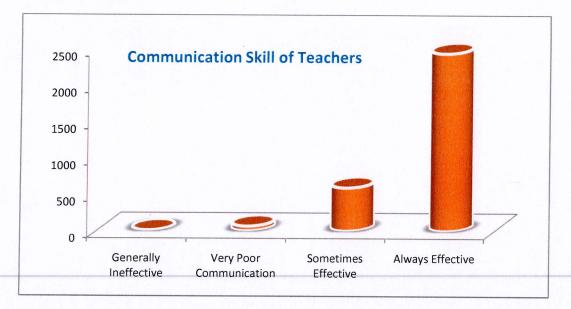
How well did the teachers prepare for the classes?

Don't teach at all	0
Poorly	43
Satisfactorily	1082
Thoroughly	1985



How well were the teachers able to communicate?

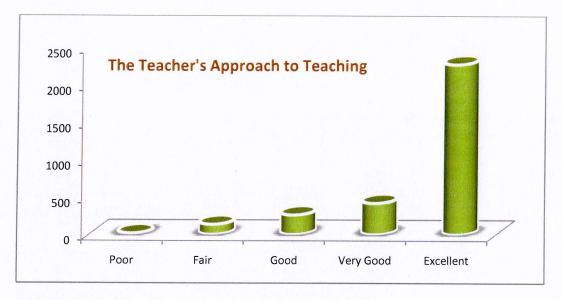
Generally Ineffective	6
Very Poor Communication	63
Sometimes Effective	592
Always Effective	2449





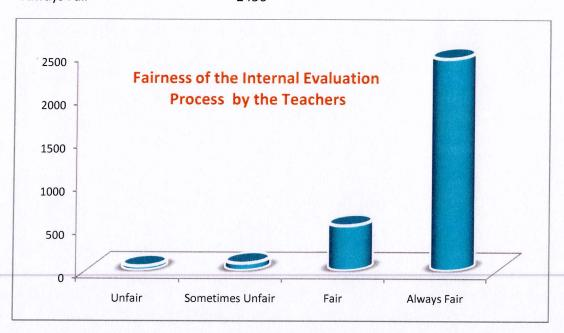
The teacher's approach to teaching can best be described as

Poor	13
Fair	134
Good	263
Very Good	422
Excellent	2278



Fairness of the internal evaluation process by the teachers

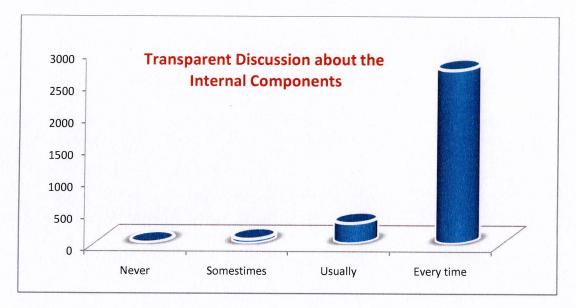
I la fair	40
Unfair	49
Sometimes Unfair	84
Fair	521
Always Fair	2456





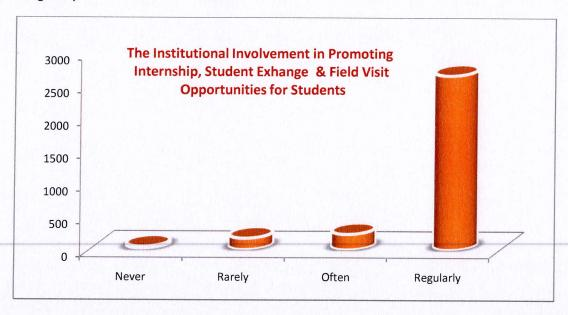
Was your performance in assignment (Internal assessment components) discussed with you?

Never	11
Sometimes	64
Usually	318
Every time	2717



The institute takes active interest in promoting internship, student exchange, and field visit opportunities for students.

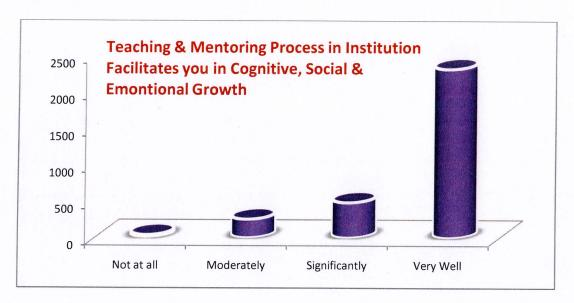
Never	44
Rarely	172
Often	236
Regularly	2658





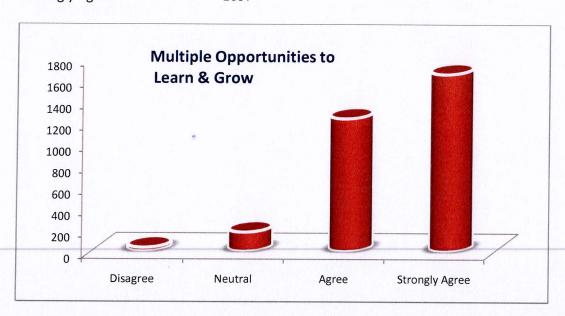
The teaching and mentoring process in your institution facilitates you in cognitive, social and emotional growth

Not at all	39
Moderately	258
Significantly	489
Very Well	2324



Does the institution provides multiple opportunities to learn and grow

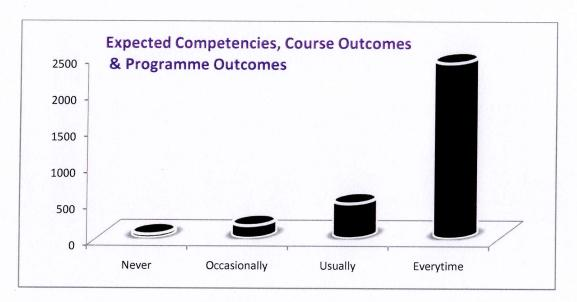
Disagree	34
Neutral	178
Agree	1241
Strongly Agree	1657





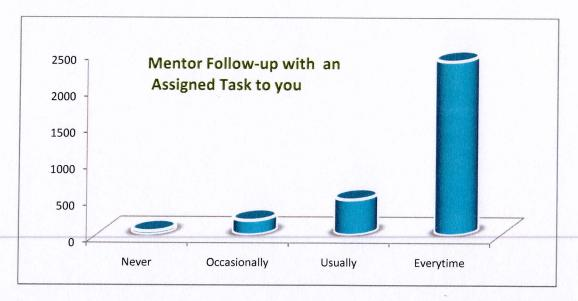
Do the Teachers inform you about your expected competencies, course outcomes and programme outcomes?

Never	51
Occasionally	172
Usually	478
Every time	2409



Your mentor does a necessary follow-up with an assigned task to you.

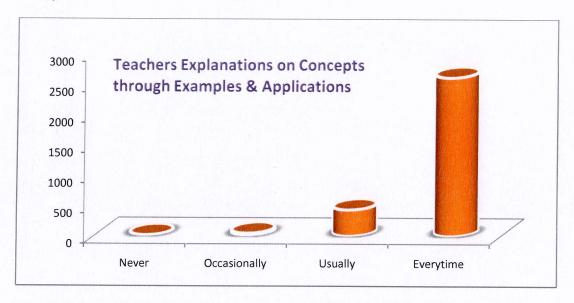
Never	49
Occasionally	198
Usually	483
Every time	2380





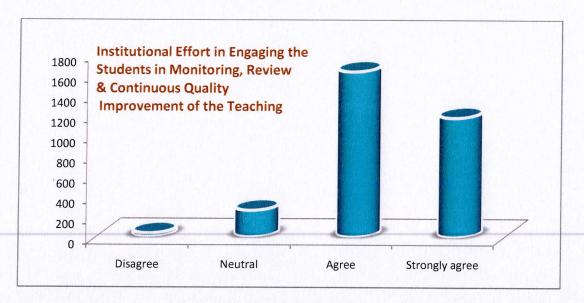
Do the teachers illustrate the concepts through examples and applications?

Never	12
Occasionally	43
Usually	435
Every time	2620



Does the institution makes effort to engage students in the monitoring, review and continuous quality improvement of the teaching learning process.

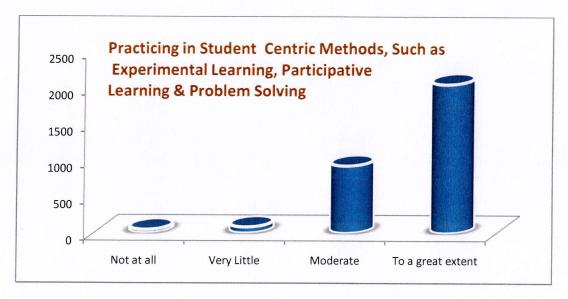
Disagree	35
Neutral	262
Agree	1633
Strongly agree	1180





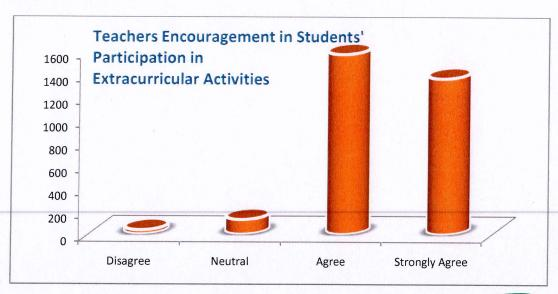
Does the institute/ teachers use student centric methods, such as experimental learning, participative learning and problem solving methodologies for enhancing learning experiences?

Not at all	47
Very Little	84
Moderate	928
To a great extent	2051



Teachers encourage you to participate in extracurricular activities.

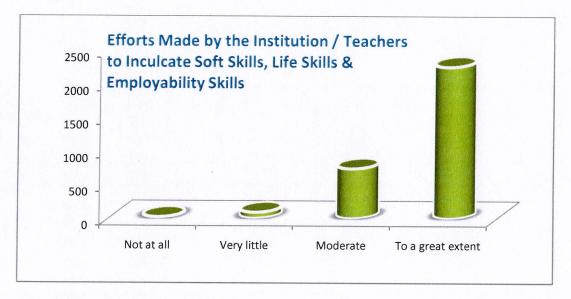
Disagree	36
Neutral	129
Agree	1578
Strongly Agree	1367





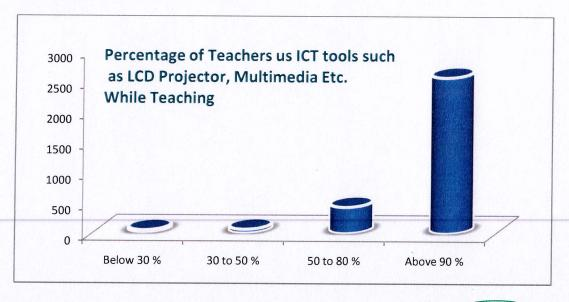
Efforts are made by the institute/ teachers to inculcate soft skills, life skills and employability skills to make you ready for the world of work.

Not at all	17
Very little	89
Moderate	744
To a great extent	2260



What percentage of teachers use ICT tools such as LCD projector, Multimedia, etc. while teaching.

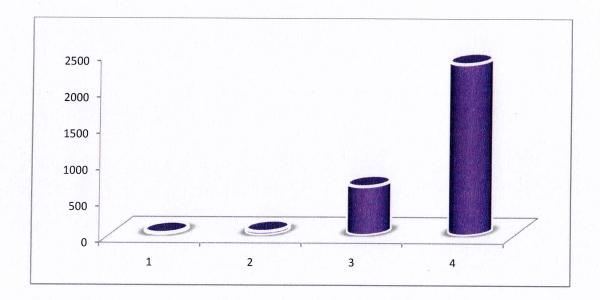
Below 30 %	49
30 to 50 %	64
50 to 80 %	432
Above 90 %	2565





The overall quality of teaching-learning process in your institute is very good.

Moderate	27
Fair	49
Satisfactory	674
Highly Satisfactory	2360



From the above Student Satisfactions Survey it is found that most of the students are satisfied with the performance of the institution. The result of the survey is quite encouraging and will promote the administration to take better initiative in future for over all upliftment of the Academic standards of the Institution.

Principal
Govt. Auto College
Rourkela